Single Circuit Battery Switch

ON/OFF 300A DC

Caution

- Disconnect positive battery terminal before installing.
- Consult marine electrical professinal for proper wiring application.

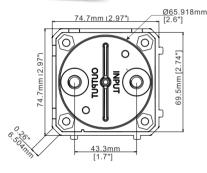
Installation

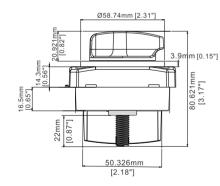
- Refer to the latest edition of NFPA 302 and/or ABYC E11 Standard for installation information.
- ▶ Attach one 4/0 AWG cable per terminal to meet ratings.
- Battery cable terminals must be attached under nut and lock washer. Torque 120 in-lb (13.56 N•m).

Operation

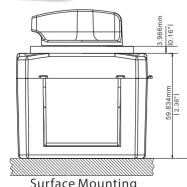
- Turn all appliances off before turning the battery switch to OFF.
- ▶ Do not switch to OFF while engine is running.

Dimension

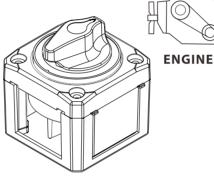




Mounting



Surface Mounting



Parts # 9801-000-X

0

 \bigcirc

BLUZWATZR

(C

0

BLUEWATER

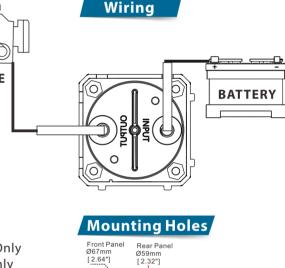
0

Parts # 9800-006-XX

Color: 9800-006-0 1(Black, with Base)

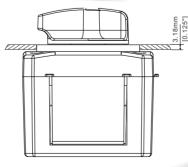
Color: 9800-006-10 (Red, without Base)	
--	--

Continuous Rating	300 Amps DC
Intermittent Rating	500 Amps DC 5 min.
Cranking Rating	900 Amps DC 30 sec.
Maximum Voltage	48 Volts DC
Switch Operating	-22°F to 284°F
Mounting	Surface / Front , Rear Panel
Cable Size	4/0 AWG (120 mm²)
Standard	meet S.A.E. J1625,J1171,ABYC E-11
	UL1500 (Ignition protection)
Stud size	2pcs 3/8"-16
Torque rating	120in-lb (13.56Nm) max.
Studs and Nuts	Copper with Tin plated



Color: 9801-000-0(Black) Base Only Color: 9801-000-1 (Red) Base Only

PATENT PENDING



Rear Panel Mounting

55mm [2.17"

0

Front Panel Mounting

Bluewater Enterprises LLC

1-855-BLUE-700 Miramar Beach, Florida www.bluewatergadgets.com

Selector Battery Switch

2 Bank 300A DC

Caution

- Disconnect positive battery terminal before installing.
- Consult marine electrical professinal for proper wiring application.

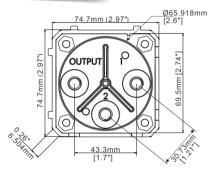
Installation /

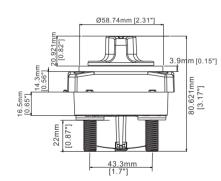
- Refer to the latest edition of NFPA 302 and/or ABYC E11 Standard for installation information.
- ▶ Attach one 4/0 AWG cable per terminal to meet ratings.
- Battery cable terminals must be attached under nut and lock washer. Torque 120 in-lb (13.56 N•m).

Operation

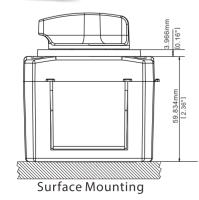
- Turn all appliances off before turning the battery switch to OFF.
- ▶ Do not switch to OFF while engine is running.

Dimension

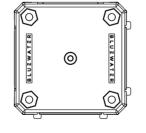


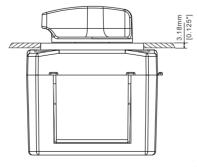


Mounting





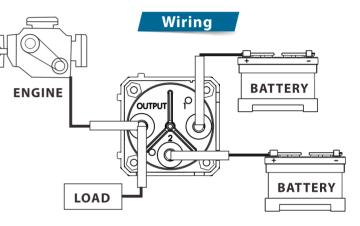




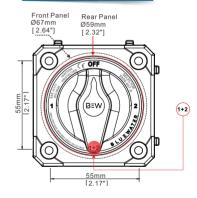
Rear Panel Mounting

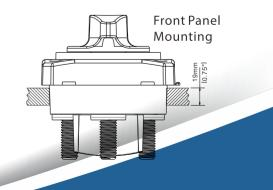
Parts # 9800-007-X

COI01.9000.007	0 (Diack), 5000 007 T (fieu)
Continuous Rating	300 Amps DC
Intermittent Rating	500 Amps DC 5 min.
Cranking Rating	900 Amps DC 30 sec.
Maximum Voltage	48 Volts DC
Switch Operating	-22°F to 284°F
Mounting	Surface / Front , Rear Panel
Cable Size	4/0 AWG (120 mm²)
Standard	meet S.A.E. J1625,J1171,ABYC E-11
	UL1500 (Ignition protection)
Stud size	2pcs 3/8"-16
Torque rating	120in-lb (13.56Nm) max.
Studs and Nuts	Copper with Tin plated



Mounting Holes





Bluewater Enterprises LLC Miramar Beach, Florida www.bluewatergadgets.com

1-855-BLUE-700

Selector Battery Switch Single Load / 2 Bank 300A DC

Caution

- Disconnect positive battery terminal before installing.
- Consult marine electrical professinal for proper wiring application.

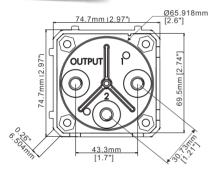
Installation /


- Refer to the latest edition of NFPA 302 and/or ABYC E11 Standard for installation information.
- ▶ Attach one 4/0 AWG cable per terminal to meet ratings.
- Battery cable terminals must be attached under nut and lock washer. Torque 120 in-lb (13.56 N•m).

Operation

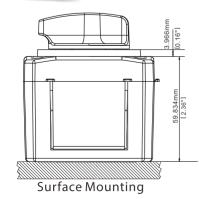
- Turn all appliances off before turning the battery switch to OFF.
- ▶ Do not switch to OFF while engine is running.

Dimension

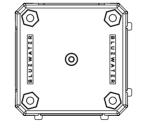





Mounting







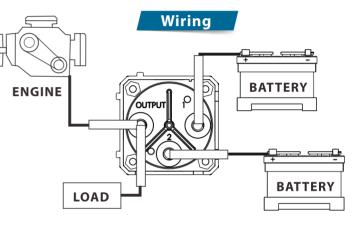


Rear Panel Mounting

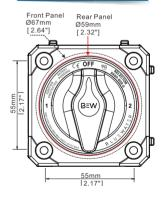
Parts # 9800-008-X

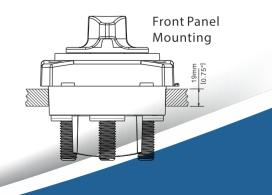
Color:9800-008-0(Black),	9800-008-1 (Red)
	2000 000 i (iicu)

· colol19000.000	5 0 (Diack); 5000 000 1 (lica)
Continuous Rating	300 Amps DC
Intermittent Rating	500 Amps DC 5 min.
Cranking Rating	900 Amps DC 30 sec.
Maximum Voltage	48 Volts DC
Switch Operating	-22°F to 284°F
Mounting	Surface / Front , Rear Panel
Cable Size	4/0 AWG (120 mm²)
Standard	meet S.A.E. J1625,J1171,ABYC E-11
	UL1500 (Ignition protection)
Stud size	2pcs 3/8"-16
Torque rating	120in-lb (13.56Nm) max.
Studs and Nuts	Copper with Tin plated



Mounting Holes





Bluewater Enterprises LLC Miramar Beach, Florida www.bluewatergadgets.com

1-855-BLUE-700

Two Circuit Battery Switch

Two Circuit 300A DC

Caution

- Disconnect positive battery terminal before installing.
- Consult marine electrical professinal for proper wiring application.

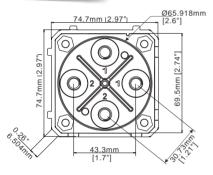
Installation

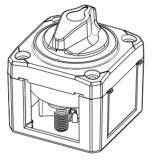
- Refer to the latest edition of NFPA 302 and/or ABYC E11 Standard for installation information.
- Attach one 4/OAWG cable per terminal to meet ratings.
- Battery cable terminals must be attached under nut and lock washer. Torque 120in-lb (13.56 N•m).

Operation

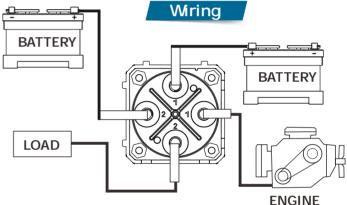
- ▶ Turn all appliances o before turning the battery switch to OFF.
- ▶ Do not switch to OFF while engine is running.

Dimension

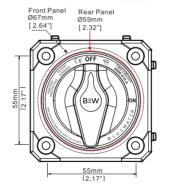


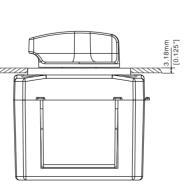




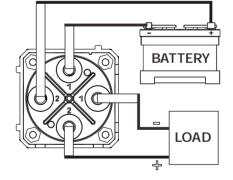


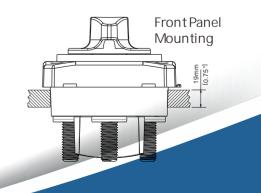
Mounting Holes





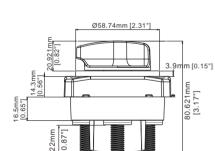
Rear Panel Mounting



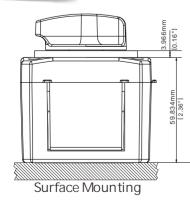


Bluewater Enterprises LLC

1-855-BLUE-700 Miramar Beach, Florida www.bluewatergadgets.com



Mounting



43.3mm [1.7"¹

Two Circuit Plus Battery Switch

Two Circuit Plus 300A DC

Caution

- Disconnect positive battery terminal before installing.
- Consult marine electrical professinal for proper wiring application.

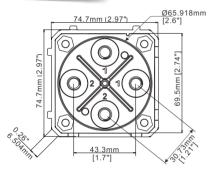
Installation

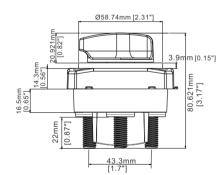
- Refer to the latest edition of NFPA 302 and/or ABYC E11 Standard for installation information.
- ▶ Attach one 4/0 AWG cable per terminal to meet ratings.
- Battery cable terminals must be attached under nut and lock washer. Torque 120 in-lb (13.56 N•m).

Operation

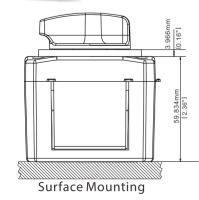
- Turn all appliances off before turning the battery switch to OFF.
- ▶ Do not switch to OFF while engine is running.


Dimension

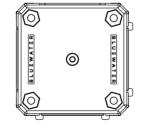


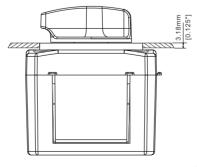


Mounting





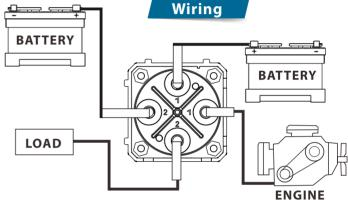




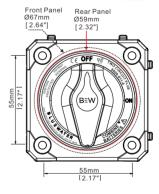
Rear Panel Mounting

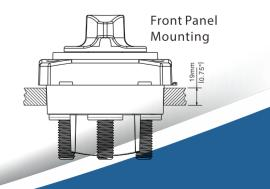
Parts # 9800-011-X

C0101.9800-01	1-0 (DIACK), 9000-011-1 (Neu)
Continuous Rating	300 Amps DC
Intermittent Rating	500 Amps DC 5 min.
Cranking Rating	900 Amps DC 30 sec.
Maximum Voltage	48 Volts DC
Switch Operating	-22°F to 284°F
Mounting	Surface / Front , Rear Panel
Cable Size	4/0 AWG (120 mm²)
Standard	meet S.A.E. J1625,J1171,ABYC E-11
	UL1500 (Ignition protection)
Stud size	2pcs 3/8"-16
Torque rating	120in-lb (13.56Nm) max.
Studs and Nuts	Copper with Tin plated









Bluewater Enterprises LLC Miramar Beach, Florida www.bluewatergadgets.com

1-855-BLUE-700